P&T MOTORS, BRACKETS



WCWA

CORNER MOUNT ADAPTOR

Made of steel

Load rating: 30kg (66lb)



WCWGC

CORNER MOUNT ADAPTOR

Made of steel

Load rating: 50kg (110lb)



WCWGC

WCWA

PTAC

WALL MOUNT FOR PTH300 SERIES AND LIGHT DUTY P&T MOTORS

Made of aluminium

Load rating: 35kg (77lb)

Length: 360mm (14.2in)



PTAC

PTCC1

POLE MOUNT ADAPTOR

Made of aluminium

For pole diameters: from 80mm (3.1in) up to 150mm (5.9in)

Load rating: 50kg (110lb)



PTCC1

WFWBTA

PARAPET BRACKET

Made of aluminium

Load rating: 50kg (110lb)

Length: 185mm (7.3in)







WSFPA

POLE MOUNT ADAPTOR

Made of aluminium

Load rating: 30kg (66lb)

For pole diameters: 65÷110mm (2.6÷4.3in)



WSFPA

WCPA

REINFORCING SUPPORT PLATE FOR POOR CONSISTENCY WALLS

Made of aluminium

Available with a supporting box with internal cable channel

Load rating: 50kg (110lb)



WCPA

TECHNICAL DATA

WCWA

MECHANICAL

Made of steel

Load rating: 30kg (66lb)

PART NUMBER

WCWA Corner mount adaptor

PACKAGE

 Model Number
 Weight
 Dimensions (WxHxL)
 Master carton

 WCWA
 1.1kg (2.2lb)
 14.5x15x27cm (6x6x11in)
 15

WCWGC

MECHANICAL

Made of steel

Load rating: 50kg (110lb) Unit weight: 2.2kg (4.8lb)

PART NUMBER

WCWGC Corner mount adaptor

PACKAGE

 Model Number
 Weight
 Dimensions (WxHxL)
 Master carton

 WCWGC
 2.6kg (5.7lb)
 24x32x24.5cm (9.4x12.6x9.6in)
 8

PTAC

MECHANICAL

Made of aluminium

Load rating: 35kg (77lb) Unit weight: 0.7kg (1,5lb)

PART NUMBER

PTAC Wall bracket for PTH300 series

PACKAGE

 Model Number
 Weight
 Dimensions (WxHxL)
 Master carton

 PTAC
 0.9kg (2lb)
 13.5x13.5x45cm (5x5x18in)
 10

PTCC1

MECHANICAL

Made of aluminium

For pole diameters: $80 \div 150$ mm ($3 \div 5.9$ in)

Load rating: 50kg (110lb) Unit weight: 2.6kg (5.7lb)

PART NUMBER

PTCC1 Pole mount adaptor

PACKAGE

 Model Number
 Weight
 Dimensions (WxHxL)
 Master carton

 PTCC1
 2.8kg (6.2lb)
 14x25.5x20cm (5.5x10x7.9in)
 8

WFWBTA

MECHANICAL

Made of aluminium

Load rating: 50kg (110lb)

Height: 185mm (7.3in)

Unit weight: 0.8kg (1.8lb)

PART NUMBER

WFWBTA Column bracket for PTH P&T series

PACKAGE

 Model Number
 Weight
 Dimensions (WxHxL)
 Master carton

 WFWBTA
 1kg (2.2lb)
 14.3x15x27cm (5.5x6x11in)
 15

WSFPA

MECHANICAL

Made of aluminium

Allows the internal cable management

Load rating: 30kg (66lb)

For pole diameters: $65 \div 110$ mm ($2.6 \div 4.3$ in)

Unit weight: 0.9kg (2lb)

PART NUMBER

WSFPA Pole mount adaptor

PACKAGE

FACRAGE					
Model Number	Weight	Dimensions (WxHxL)	Master carton		
WSFPA	1kg (2.2lb)	10x16x23cm (4x6x9in)	15		

WCPA

MECHANICAL

Made of aluminium

Available with a supporting box with internal cable channel (WBOV3A2)

Load rating: 50kg (110lb) Unit weight: 0.6kg (1.3lb)

PART NUMBER

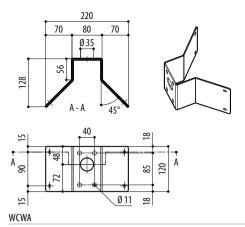
WCPA Reinforcing support plate for poor consistency walls

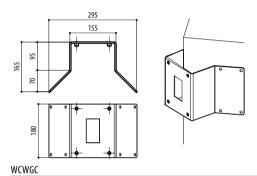
PACKAGE

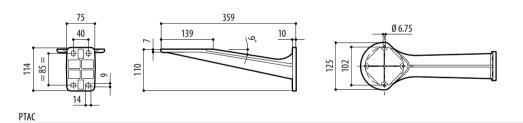
Model Number	Weight	Dimensions (WxHxL)	Master carton		
WCPA	0.7kg (1,5lb)	10x16x23cm (4x6x9in)	30		

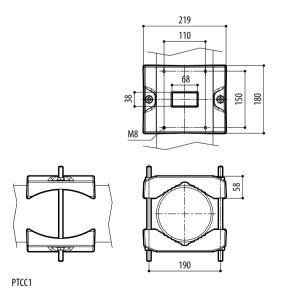
TECHNICAL DRAWINGS

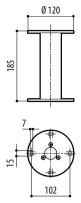
The dimensions of the drawings are in millimetres.











WFWBTA

