










RoHS





Ideal for parking lot, playground, square, park, highway, greenbelt golf course, and etc.



► Unique Design

Decorate your public space

Hydrophobic surface

Too smooth to gather any dirt

► Rust resistant

All aluminium body

► Highly Efficient System


160Lm/w lighting output

▶ IP66

Integrated design protect the light from water & dirt

High robustness

Provide long-term lighting



Parameters

WATTAGE 50/80/100/150/200/240W

DRIVER MEANWELL

LAMP LUMINOUS FLUX 160LM/W \pm 5%

LIGHT SOURCE LUMIEDS

CRI Ra>70/80

CCT 2700-6500K

RATED VOLTAGE AC 100-240V 277V~,50/60Hz

POWER FACTOR >0.95

BEAM ANGLE 60°/90°/120°

IP GRADE IP66

OPERATING TEMP -40°C~60°C

POLE SIZE 60mm



CO-HALO-L50W

 $8,000LM \pm 5\%$

3.6kg±5%

Ф 380*162mm

CO-HALO-L80W

 $12,800LM \pm 5\%$

4.0kg±5%

ф 380*162mm

CO-HALO-L100W

 $16,000LM \pm 5\%$

4.1kg±5%

Ф 380*162mm

CO-HALO-L150W

 $24,000LM \pm 5\%$

4.2kg±5%

ф 380*162mm

CO-HALO-L200W

 $32,000LM \pm 5\%$

6.0kg±5%

ф 500*168mm

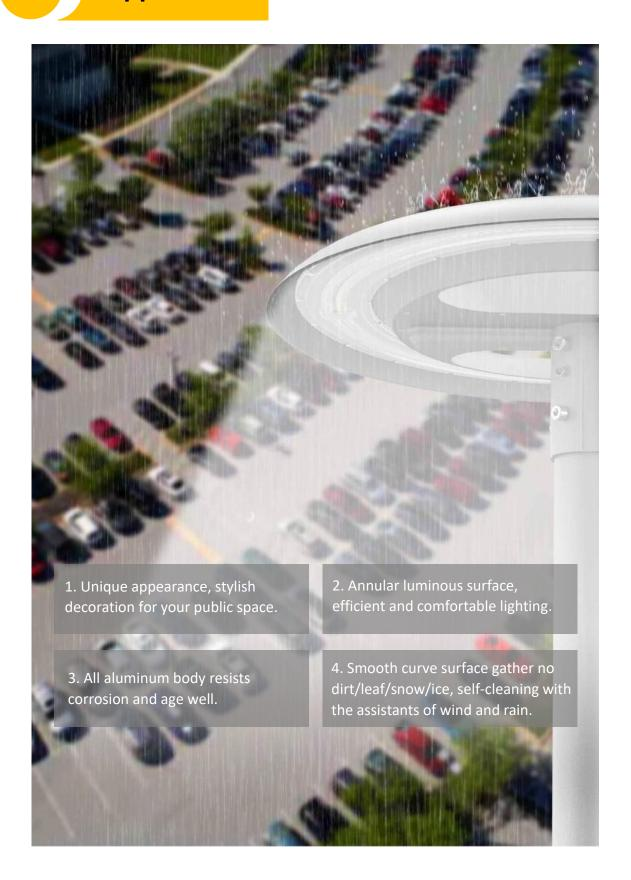
CO-HALO-L240W

 $38,400LM \pm 5\%$

6.0kg±5%

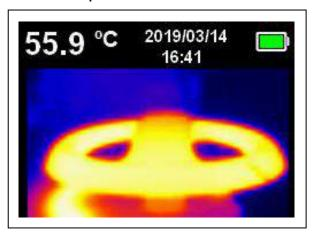
ф 500*168mm

Application



4 Testing


Temperature Rise Test



Salt Spray Test




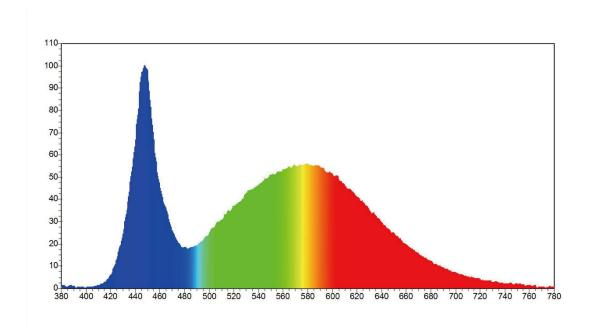
Withstand Voltage Test





• High-Low Temperature Test






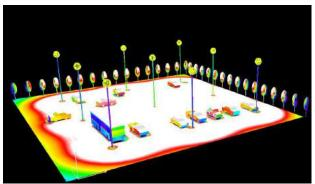
Spectrum Parameters								
x: 0.3393	y: 0.3504			R1: 80.1	R2: 84.8	R3: 85.7		
u: 0.2080	v: 0.3221			R4: 80.1	R5: 80.1	R6: 76.1		
WD: 566.5 nm	WP: 447.5nm			R7: 81.8	R8: 67.3	R9: 7.1		
HW: 23.0 nm	Purity: 0.069			R10: 60.8	R11: 78.2	R12: 58.8		
CCT: 5224 K	Ra: 79.5			R13: 80.0	R14: 91.6	R15: 77.8		
DUV: 0.0018				R%: 26.9	G%: 43.1	B%: 30.0		
Kred 18.71%	Kgreen 76.09%	Kblue 5.20%						
Electrical Electrical								
Flux: 31838.798 In	P: 158.797 lm/w				P: 4247.19 mw			
I: 906.4 mA	V: 221.20 V			P: 200.5	w PF	PF: 0.9650		

5 Light Distribution

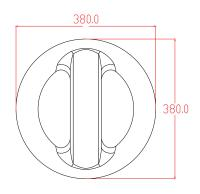
 60° /90° /120° available

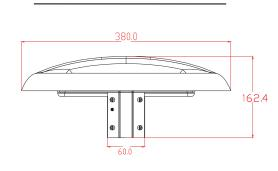


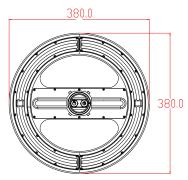




Type A: 380mm series

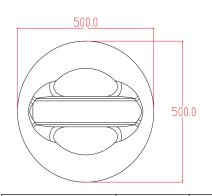


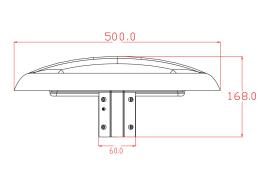


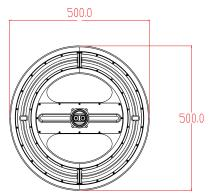


Wattage	Net Weight	Size of Box	Cross Weight	Size of Carton	Gross Weight	Box Quantity / Carton
CO-HALO-L50W	3.6kg±5%	42x42x15cm	4.4kg±5%	45x45x69cm	18.4kg±5%	4
CO-HALO-L80W	4.0kg±5%	42x42x15cm	4.8kg±5%	45x45x69cm	20.2kg±5%	4
CO-HALO-L100W	4.1kg±5%	42x42x15cm	4.9kg±5%	45x45x69cm	20.8kg±5%	4
CO-HALO-L150W	4.2kg±5%	42x42x15cm	5.0kg±5%	45x45x69cm	21.1kg±5%	4

Type B: 500mm series







Wattage	Net Weight	Size of Box	Cross Weight	Size of Carton	Gross Weight	Box Quantity / Carton
CO-HALO-L200W	6.0kg±5%	55x54x16cm	7.2kg±5%	57x57x73cm	30.7kg±5%	4
CO-HALO-L240W	6.0kg±5%	55x54x16cm	7.2kg±5%	57x57x73cm	30.7kg±5%	4

