# AMGPSU-I48-P480A INDUSTRIAL DIN-RAIL 480W POWER SUPPLY



### Industrial Power Solutions

AMG's industrial DIN-Rail 480W power supplies provide reliable power for AMG PoE based products and ensure stable equipment operation over a wide temperature range. They are suitable for all AMG PoE products (depending on voltage).













[ AMGPSU-I48-P480A ]

#### / OVERVIEW

Designed in a slim 70mm, robust DIN rail housing, the AMGPSU-I48-P480A series industrial power supplies are ideally suited for powering AMG PoE Ethernet equipment. Its wide operating temperature range ensures reliable operation in harsh environments.

With native 52V output and a user adjustable range of 48-55V ensure the correct power output voltage is available for any PoE based requirement.

The power supply offers a high level of stability and immunity to noise and a low ripple for best in class performance.

Compliant to the international EN55032 Class B standards for EMC and are safety approved to UL508 and BS EN / EN62368-1.

A universal AC voltage input range that supports  $85-264V_{AC}$  ensures the widest possible site and region support.

A range of other output power levels are available within the AMGPSU product range.

#### / FEATURES

- Slim size ideal for confined spaces, including camera poles and roadside cabinets
- -40°C to +70°C temperature maintains performance in harsh conditions
- DIN rail mountable quick to install and remove for maintenance
- High efficiency up to 94% typical
- Universal wide range 85-264V<sub>△C</sub> input
- Output short circuit, over-current, over-voltage and over-temperature protection included as standard
- High I/O isolation test voltage up to 3000V<sub>AC</sub>
- Built-in active Power Factor Correction (PFC) function
- 150% peak load output for 3 seconds
- EN62368 & UL safety approved
- AMG 3 Year Support Warranty



# Specifications.

## Input.

Characteristics	Operating Conditions	Min.	Тур.	Max.	Unit
Input Voltage Range	AC Input	85	-	264	VAC
Input Frequency		47	-	63	Hz
Input Current	115VAC	-	-	7	A
	230VAC	-	-	3.5	
Inrush Current	115VAC Cold Start	-	20	-	
	230VAC Cold Start	-	40	-	
Power Factor	115VAC	-	0.99	-	_
	230VAC	-	0.95	-	
Leakage Current	264VAC		<0.25mA		
AC In Connector		3-	3-Way Screw Terminal		

## Output.

Characteristics	Operating Conditions	Min.	Тур.	Max.	Unit	
Output Voltage Accuracy	Full Load Range	-	±3	-		
Line Regulation	Rated Load	-	±0.5	-	%	
Load Regulation	0% - 100% Load	-	±1	-		
Output Ripple & Noise*	20MHz Bandwidth (peak-to-peak value)	-	-	480	mV	
Temperature Coefficient		-	±0.03	-	%/°C	
Stand-by Power Consump.		-	4	-	W	
Short Circuit Protection	Recovery time <10s after the short circuit disappears	Long-term Mode, Self-Recovery				
Over-Current Protection		110%-150% lo, Self-Recovery				
Over-Voltage Protection		58-63V (Hiccup, Self-Recovery)				
Over-Temperature Protect	±5°C Detect on heatsink of transistor	-	115	-	°C	
Minimum Load		0	-	-	%	
Start-up Delay Time	230VAC	-	-	3	s	
Hold-up Time	230VAC @ Full Load	-	20	-	ms	
Overshoot		-	-	5	%	
Parallel Use	1+1 or N+1 Redundant System	Supported (DIP Switch)				
DC OK Relay Output	Normally Closed (Open With DC Fault)	30VDC @ 1A Max				
DC Out Connector		6-Way Screw Terminal				
Note: *The "tip and barrel method" is used for	ripple and noise test, output parallel 47μF electrolytic capacitor and 0.1μF	ceramic capa	citor.			

## Mechanical.

Case Material	Aluminium	
Dimensions	124 × 70 × 122 mm (4.88 × 2.76 × 4.80 in) (H x W x D)	
Weight	1.16 kg (2.56 lb)	
Cooling	Free Air Convection	



# Specifications.

### General.

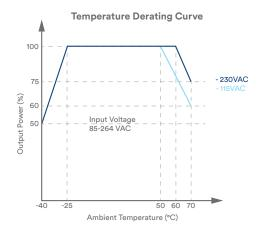
Characteristics		Operating Conditions	Min.	Тур.	Max.	Unit
Isolation Test	Input-Earth	Electric Strength Test for 1 min., (leakage current <20mA)	2500	-	-	VAC
	Input-Output		3000	-	-	
	Output-Earth		500	-	-	
Insulation Resistance	Input-Earth	_	10	-	-	ΜΩ
	Input-Output		10	-	-	
	Output-Earth		10	-	-	
Operating Ten	nperature		-40	-	+70	°C
Storage Temp	erature		-40	-	+85	30
Operating Hu	midity	Non-Condensing	20	-	90	a/DII
Storage Humidity		Non-Condensing	5	-	95	%RH
Operating Altitude			-	-	5000	m
Switching Fequency			-	100	-	kHz
Operating Temperature Power Derating		-40°C to -25°C	3.34	-	-	%/°C
		+50°C to +70°C (115VAC)	2	-	-	
		+60°C to +70°C (230VAC)	2.5	-	-	
Input Voltage Derating		85VAC to 100VAC	0.67	-	-	%/VAC
PCB Protection				Conform	Conformal Coated	
Safety Standa	ard		EN62368-1 UL508			
Safety Class		Class I				
MTBF	MIL-HDBK-217F @ 25°C >300,000 hours					

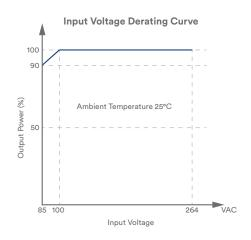
## Regulatory.

CE	CISPR32/EN55032 Class B
RE	CISPR32/EN55032 Class B
Harmonic Current	BS EN / EN61000-3-2 Class A
ESD	BS EN / EN 61000-4-2 (Contact ±6KV / Air ±8KV)
RS	BS EN / EN 61000-4-3 (10V/m)
EFT	BS EN / EN 61000-4-4 (±4KV)
Surge	BS EN / EN 61000-4-5 (Line - Line ±2KV, Line - GND ±4KV)
CS	BS EN / EN 61000-4-6 (10V r.m.s)
Voltage Dips, Short Interruptions and Voltage Variations Immunity	BS EN / EN 61000-4-11 (0%, 70%)
	NEMA TS2
	NDAA Compliant
	RE Harmonic Current  ESD  RS  EFT  Surge  CS  Voltage Dips, Short Interruptions

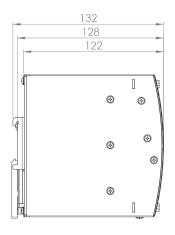



## Product Characteristic Curve.





## Product Dimensions.







## Part Numbers.

#### **480W Industrial DIN-Rail Power Supplies**

AMGPSU-I48-P480A Industrial DIN Rail Power Supply, 52V Nominal Output (48-55V Adjustable), 480W (9.2A)

AMGPSU-I48-P480A-K Industrial DIN Rail Power Supply Kit, 52V, 480W (9.2A), DIN Rail, Mains & DC Cables Included

### Notes.

Included Accessories: Region Specific Stripped Power Cord (UK, EU, US), 125mm (5in) DIN Rail, 400mm (16in) DC Power Cable (-K Models Only)

Unless otherwise specified, parameters in this datasheet were measured under the conditions of Ta=25°C. humidity <75% with nominal input voltage and rated output load.

In a continuing effort to improve and advance technology, product specifications are subject to change without notice. Please visit www.amgsystems.com for the latest product specifications.

